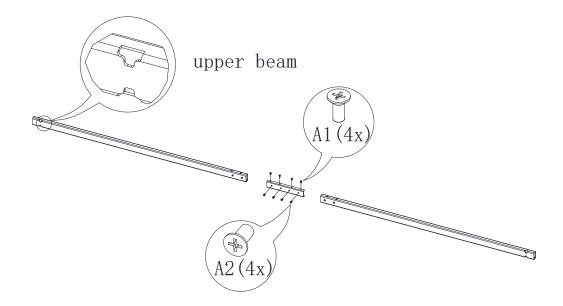
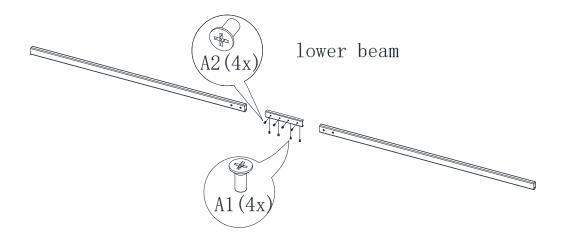
newline

DV Pedestal installation


- 1. Open the package of the support structure.
- 2. Remove the box contents.
- 3. Connect the two upper beams together by the A1(4X) screw, Notice that the direction of two beams, as below:



4. Follow the same steps, connect the low beams together, as below:



5. Assembly the right side and left side of "A" shape stand with the lower beams



6. Connect the right and left upright with the "A" shape stand as below:

newline



7. Connect the upper beam to the right and left castor bases, as shown below:

